

Stormwater Quality Improvement Device Evaluation Protocol (SQIDEP)


VERIFICATION CERTIFICATE

Applicant Information

Applicant Name	SPEL Stormwater Pty Ltd
Applicant Address	130 Sandstone Pl, Parkinson QLD, 4115
Phone Number	+61 1300 773 500
Email	sales@spel.com.au
Website	www.spel.com.au

Verified Technology	SPEL Hydrochannel	
Issue Date	22 nd June 2021	
Reviewed Documents	University of the Sunshine Coast, Stormwater Research Group, Evaluation of Treatment Performance of SPEL Hydrochannel at Sippy Down, Final report May 2018	
	 Dr Darren Drapper, R. Biggins, SPEL Stormwater, Field Monitoring of a SPEL Hydrochannel at University of Sunshine Coast 90 Sippy Downs Dr, Sippy Downs QLD 4556, SQIDEP Supporting Information, Issue 1, 19th March 2021. 	
	 Dr Darren Drapper, R. Biggins, B. Jedras, SPEL Stormwater, Field Monitoring of a SPEL Hydrochannel at University of Sunshine Coast 90 Sippy Downs Dr, Sippy Downs QLD 4556, SQIDEP Supporting Information, Issue 2, 23rd March 2020. 	
	 Drapper Environmental Consultants, USC SPELBasin & Hydrochannel Sample Collection Procedure 	
	 SPEL Hydrochannel setup (device and sampling) (digital video) 	
	 Chain of Custody documentation and Results certificates for the duration of the monitoring periods 	
	 Statutory Declaration made by Dr Darren Drapper confirming role in monitoring data, maintaining field equipment, co-ordinating sample collection, identifying qualifying events and calibration of monitoring equipment 	

© Stormwater Australia 2021





Technology Information

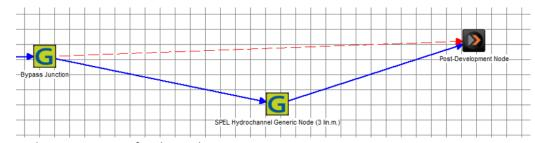
Applicant's Verified Performance Claims Total Suspended Solids (TSS) Total Phosphorus (TP) Total Nitrogen (TN) Total Petroleum Hydrocarbon

Maintenance performed during monitoring

Maintenance procedures undertaken during the monitoring period included cleaning of the sedimentation chamber once every 12 months. The filter bag was also checked once every 12 months but was not replaced.

Verified method to model in MUSIC

• The submitted, calibrated MUSIC model provides a method of modelling the technology with 1 Generic node as per the image below, with a bypass flowrate equivalent to 0.5L/s/lin.m of Hydrochannel;



- The input criteria for the node is;
 - Generic node

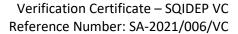
High Flow Bypass	0.5 L/s/lin.m	
Total Suspended Solids	Input = 1000 mg/L	Output = 120 mg/L
Total Phosphorus	Input = 5 mg/L	Output = 1.55 mg/L
Total Nitrogen	Input = 50 mg/L	Output = 16.5 mg/L

Conditions

The limitations of the acceptance of these claims include:

- The results are for a road based catchment. The results lie within acceptable
 inflow limits for this type of catchment and based on the analysis are found to
 be acceptable. This does not necessarily relate to other catchment types,
 though it is noted that hard stand catchments will behave similarly. Cleaner,
 roof catchments may not achieve the same pollutant reduction targets.
- The results are for a hydraulic loading rate up to 0.5 L/s per metre module.
 Should the hydraulic load rate exceed this, the results would be expected to decline in line with excessive loading on the device.
- The results are reliant on the maintenance of the device being consistent with the manufacturers guidelines and those that are contained in the report.

© Stormwater Australia 2021 2





• The Hydrochannel media is estimated to have an effective life of 1 year. It is
suggested that a 12 month maintenance cycle include replacement of the
media.

• Performance is contingent upon the installation being similar to that shown in this trial. Alternative installations may result in different outcomes.

Independent	Mr Andrew Allan, Afflux Consulting
Reviewers	Mr Damian McCann, Australian Wetlands Consulting

Accepted by Governance Panel	17 th June 2021
Accepted by Stormwater Australia Board	22 nd June 2021

© Stormwater Australia 2021